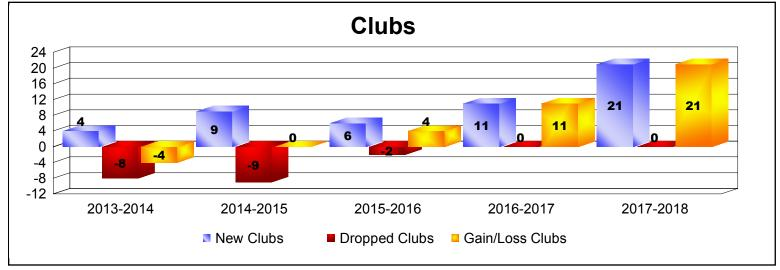
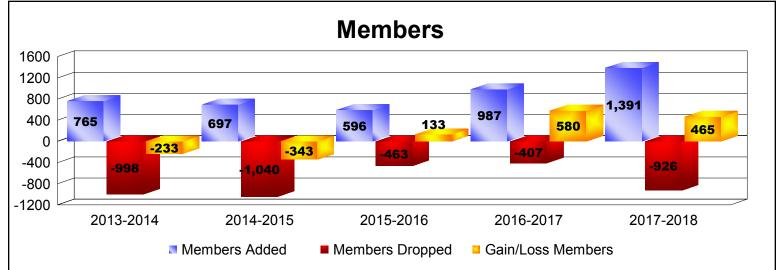
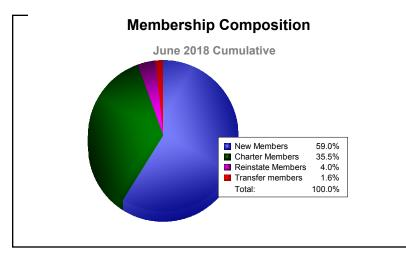
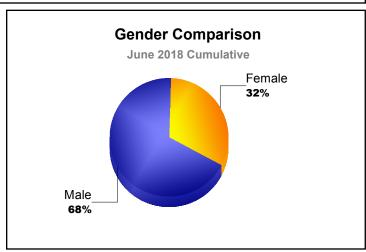
District 321A2 As of June 2018 Cumulative

Year	New Clubs	Dropped Clubs	Gain/ Loss Clubs	New Members	Charter Members	Reinstate Members	Transfer Members	Total Member Added	Total Members Dropped	Gain/ Loss Members
2013-2014	4	-8	-4	438	191	122	14	765	-998	-233
2014-2015	9	-9	0	297	258	121	21	697	-1040	-343
2015-2016	6	-2	4	384	164	39	9	596	-463	133
2016-2017	11	0	11	679	243	34	31	987	-407	580
2017-2018	21	0	21	820	494	55	22	1391	-926	465
Average	10	-4	6	524	270	74	19	887	-767	120









MBR0065 Page 1 of 1 8/27/2018 9:23:19AM